


PRINTABLE LETTER AND WORD CARDS

Printing Directions

- 1. Set your printer to print in vertical portrait mode
- 2. Print pages on a heavy paper stock
- 3. Cut along dotted lines


www.babyfonics.com














.....



SAM





.....

